
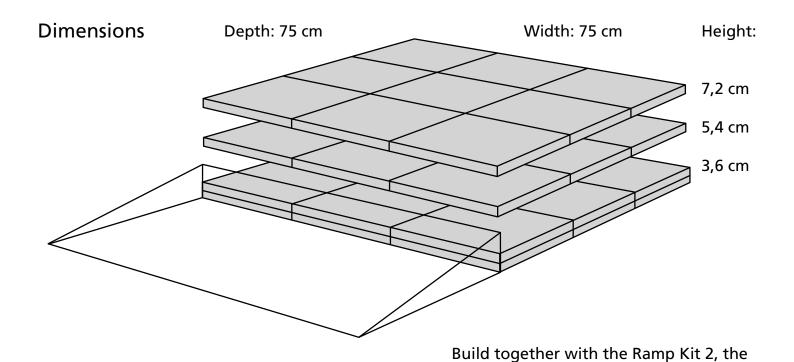
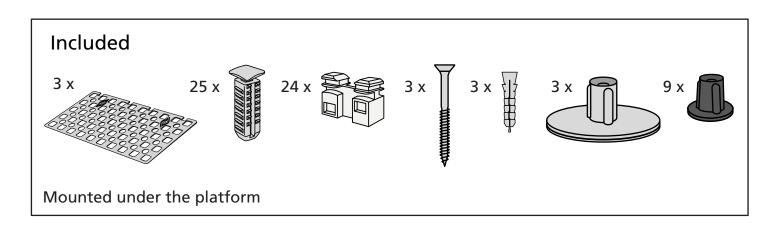
## RAMP KIT 2 PLATFORM



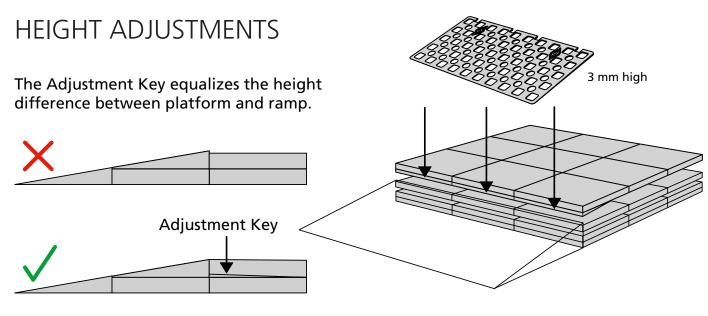






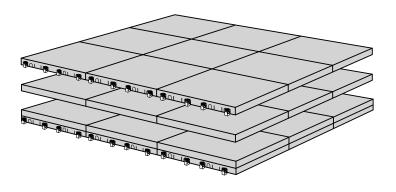


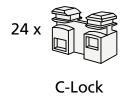
height can be adjusted up to 8,8 cm



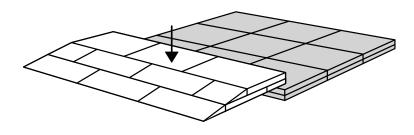
When you connect a platform and a ramp, remove the Ramp Adjuster from the ramp, and use it to adjust the platform as shown here: 2 - 16 mm high Mark the right height.

## MOUNTING WITH LOCKS

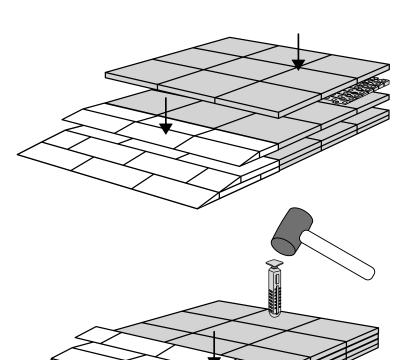




How to connect KIT and Platform:

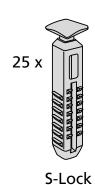



Locks in Ramp KIT: See KIT instruction for placement of Locks in the Ramp KIT.



Locks in platform: S-Lock is mounted on the top layer.

Use rubber hammer (Not included)





## FASTENING WITH MOUNTING PADS Indoor: Outdoor: Wood Concrete MOUNTIING WITH STOPPERS