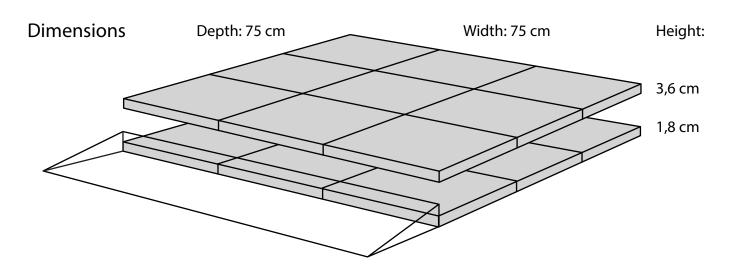
RAMP KIT 1 PLATFORM

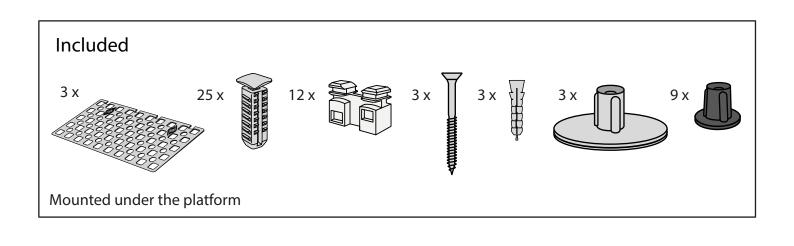




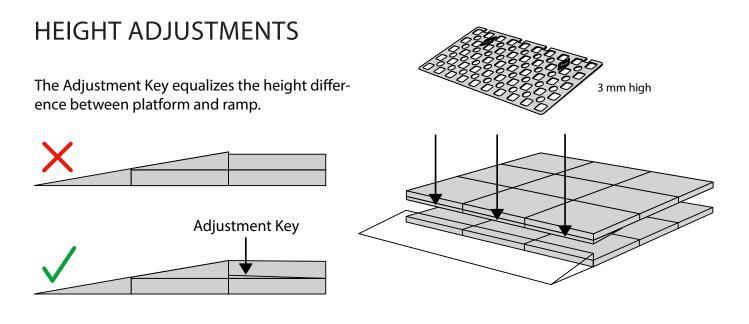
Build together with the Ramp Kit 1, the height can be adjusted up to 5,2 cm

excellent

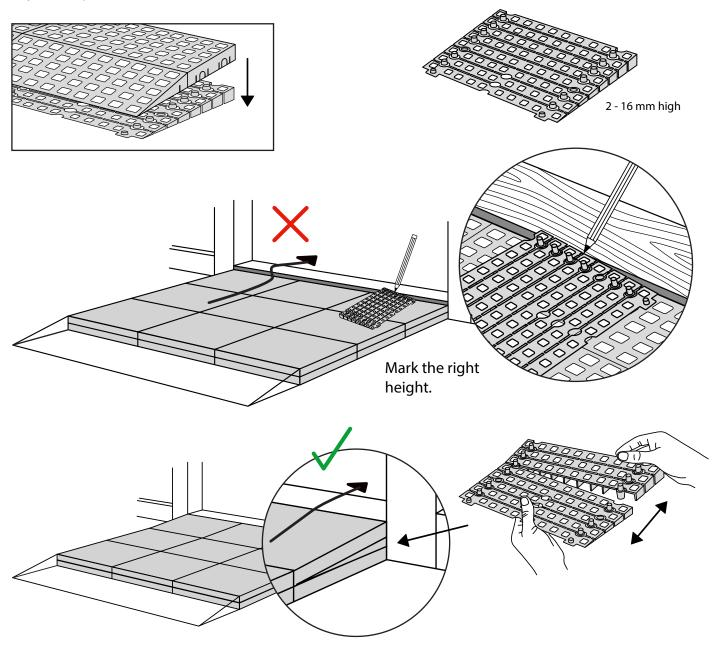
systems as



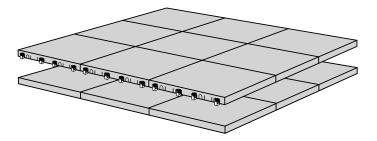




When you connect a platform and a ramp, remove the Ramp Adjuster from the ramp, and use it to adjust the platform as shown here:



PLACEMENT OF LOCKS



12 x C-Lock

Locks in Ramp KIT:

Locks in platform: S-Lock is mounted on

Use rubber hammer

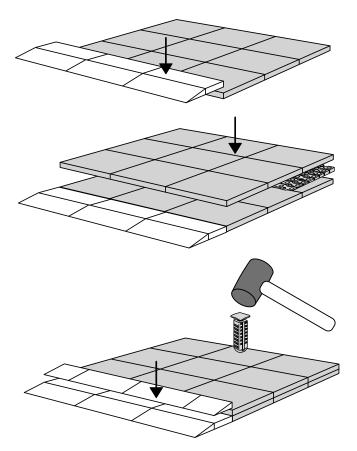
the top layer.

(Not included)

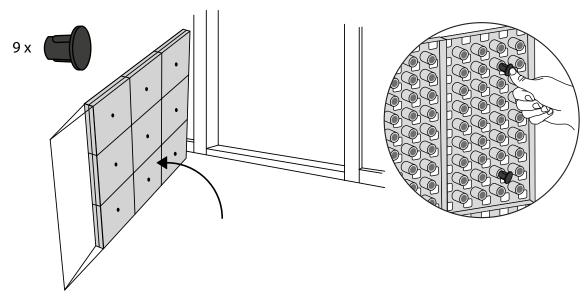
Locks in the Ramp KIT.

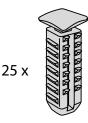
See KIT instruction for placement of

How to connect KIT and Platform:




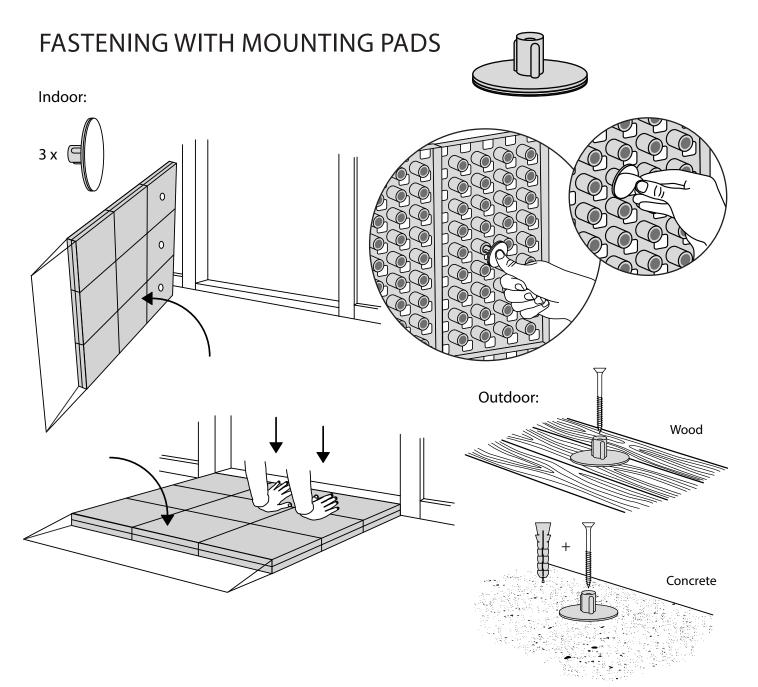
MOUNTING WITH STOPPERS





T-Lock





DISPOSAL

KIT and KIT parts: These products are made from PE (Polyethylen). For disposal after use we encourage you to make sure that the KIT is either returned to the point of purchase for collection and shipment back to Excellent (for regeneration), or sorted accordingy to the recommendations in your local area.

Brochure and instruction: Recycled as paper after end use.



<u>2</u>

HDPE

Plastic bag: Recycled as clear LDPE plastic.



Cardboard box: Recycled as cardboard.

22 PAPER



sales@ex-as.com | Møllevej 2 - 8544 Mørke - DK | +45 86377133